

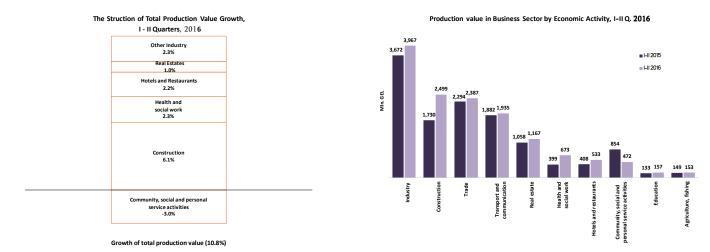
## Business Sector - I - II Quarters, 2016

## **Economic Outlook and Indicators**

During the first half of 2016 compared to the corresponding period of 2015:

• Production value in the business sector increased by 10.8% as well as increases turnover (13.0%);

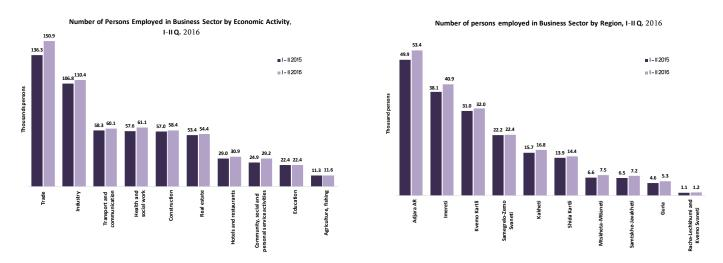
• There was an increase in the number of people employed in the business sector (5.8%, 32 400 people) and the average monthly remuneration (5.9%, 53.3 GEL).



Source: National Statistics Office of Georgia

In the first two quarters of 2016, compared to the corresponding period of 2015, production value in the business sector increased significantly (10.8%). This growth is mainly attributable to increased production in fields such as: construction (44.5%, 768.9 mln. GEL), health and social work (68.7%, 274 mln. GEL), hotels and restaurants (30.8%, 125.7 mln. GEL) and real estate (10.3%, 108.6 mln. GEL). However, production decreased in community, social and personal service activities (-44.7%, -382 mln. GEL), which had a significantly negative effect (-3.0%) on the increase of total production (10.8%).

In the first two quarters of 2016, the turnover of firms in business sector also increased (13.0%, 3.1 bln. GEL). In this period the gap between turnover and production value amounted to 13.0 bln. GEL while in the corresponding period in 2015 it was 11.3 bln. GEL. This might associate the accelerate of economic activities in the first half of 2016.



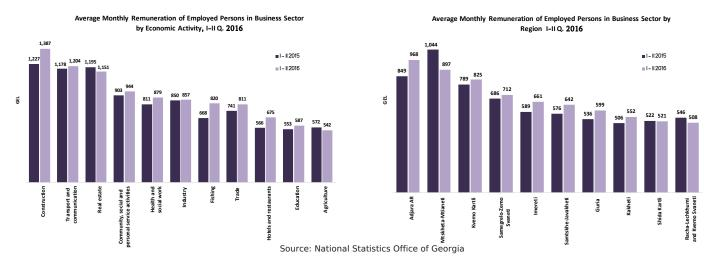
## Source: National Statistics Office of Georgia

In the first half of 2016, compared to the same period of 2015, the number of people employed in the business sector increased (5.8%, 32 400 people). It should be noted that the number of people employed increased in every field of the business sector. The most significant increase was in trade (10.7%, 14 600people), manufacturing (3.3%, 3 500 people) and health and social work (6.1%, 3 500people). Interestingly, despite the reduced production in community, social and personal service activities, there was a significant increase in the number of people employed in this sector (17.1%, 4 300 people).

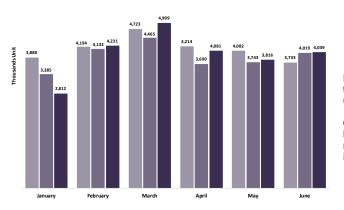
According to the first two quarters of 2016, the largest proportion – 67.7% - of employed people in the business sector are in Tbilisi. In the given period, the number of employed persons in Tbilisi has significantly increased (4.8%, 17 300 people). The level of employment has increased in every region of Georgia. In particular, it has increased in Adjara (6.9%, 3 500 people), Imereti (7.6%, 2 900 people), Kakheti (6.7%, 1 100 people) and Kvemo Kartli (3.2%, 1 000 people).

In the first half of 2016, compared to the same period of 2015, average monthly remuneration of employed people increased (5.9%, 53.3 GEL). Indeed, the average monthly remuneration has increased in every field of the business sector, except real estate. The most significant increases were in construction (13.0%, 159.7 GEL), fishing (22.7%, 151.9 GEL) and hotels and restaurants (19.2%, 108.8 GEL).

According to the data for the first two quarters of 2016, compared to the corresponding period of 2015, the highest average monthly remuneration is in Tbilisi (1037.2 GEL). It should be taken into consideration that this indicator has increased in most regions except Mtskheta-Mtianeti, Shida Kartli, Racha-Lechkhumi and Kvemo Svaneti. The highest increases were in Adjara (13.9%, 118.5 GEL), Imereti (12.2%, 71.9 GEL), Samtskhe-Javakheti (11.4%, 65.8 GEL) and Guria (11.9%, 63.6 GEL).



The Monthly Dynamics of New Registered Business Units, 2014 - 16



In the first half of 2016, compared to the corresponding period of 2015, the total number of registered business entities has increased (1.9%, 454 units) and results in 23,888 units in total.

Overall, conditions in the business sector in the first two quarters of 2016 has been improved in every aspect including production, employment, remuneration of employed persons and registration. These indicators have improved in all regions and in almost every sector.

2013 2014 12015 II 2015 III 2015 IV 2015 2015 12016 II 2016 **Basic Economic Indicators** Nominal GDP (mln USD) 16139.9 16528.5 3325.0\* 3407.6\* 3545.0\* 6682.3\* 13959.9\* 3018.8\* 3599.6 3680.8 950.5\* 811.4\* Per capita GDP (USD) 884.5\* 913.4\* 994.7\* 3743.1\* GDP real growth (%) 3.3% 4.8% 3.2%\* 2.5%\* 2.5%\* 2.9%\* 2.8%\* 2.6%\* 3.1% 4.0% Consumer Price Index (annual average) -0.5% 941.9 1 758.4 175.3\* 354.7\* 489.0\* 267.9\* 1 351.1\* 376.4\* 445.3\* Foreign Direct Investment (USD) 14.6% 12.4% 12% Unemployment Rate (%) External Public Debt (mln USD) 4202 4200 3989 4181 4195 4315 4315 4396 4404 21.4% 21.4% 20.1% Poverty Rate (relative)

Source: National Statistics Office of Georgia National Bank of Georgia Ministry of Finance

Preliminary data\*

Source: National Agency of Public Registry