



Employment Tracker

Georgia

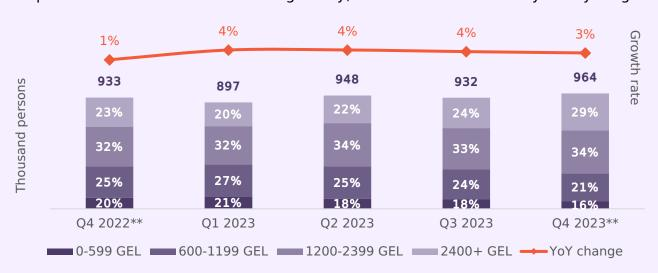
AVERAGE NUMBER OF PERSONS RECEIVING SALARY

- In March 2024, the number of persons receiving a monthly salary increased. The number of persons receiving a monthly salary increased by 4.7% compared to the corresponding period of 2023 and by 8.8% compared to the corresponding period of 2022.
- In March 2024, the share of persons receiving a monthly salary up to 600 GEL amounted to 15.8%, which was 3.0 percentage points less than the corresponding period of 2023, and 8.0 percentage points lower than the corresponding period of 2022.
- In March 2024, the share of persons receiving a monthly salary of 2,400 GEL and more amounted to 25.0%, which was 3.7 percentage points more compared to the corresponding period of 2023, and 8.4 percentage points higher than the corresponding period of 2022.
- In March 2024, the share of persons receiving a monthly salary of 9,600 GEL and more amounted to 2.1%, which was 0.2 percentage points more compared to the corresponding period of 2023, and 0.6 percentage points higher than the corresponding period of 2022.

Graph 1: Number of Persons Receiving Salary, by Salary Range



Graph 2: Number of Persons Receiving Salary, its Growth and Shares by Salary range



^{*} The data provided by Revenue Service is not final and might slightly increase. (Last viewed on 20.04.2024). The data represents gross salaries.

** The decrease of the share of 0-599 GEL and 600-1199 GEL categories in the Q4 of 2022 and 2023 was largely due to a notable number of people receiving the 13th salary in December.



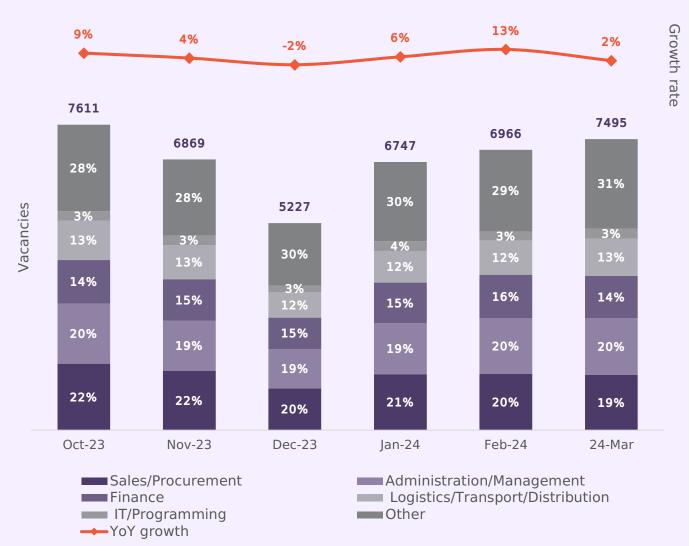
Research

Source: Revenue Service*

TOTAL VACANCIES PUBLISHED ON Jobs.ge

- A In March 2024, the total number of published vacancies on iobs.ae amounted to 7,495. In March 2024, the number of vacancies published on jobs.ge increased by 7.6% compared to February 2024.
- Representation of the Property the total number of vacancies published on jobs.ge amounted to **40,913.** From October 2023 to March 2024, the number of vacancies published on jobs.ge in-
- creased by 5.3% compared to the corresponding period of 2022-2023.
- Representation of the Property average YoY growth of vacancies published on jobs.ge decreased. From October 2023 to March 2024, the average YoY growth rate of vacancies published on jobs.ge was 5.2%, which was 14.7 percentage points lower compared to the corresponding period of 2022-2023.

Graph 3: Number of Vacancies Published on jobs.ge



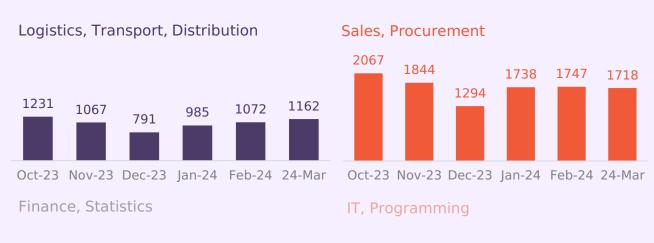
VACANCIES PUBLISHED ON Jobs.ge BY CATEGORIES

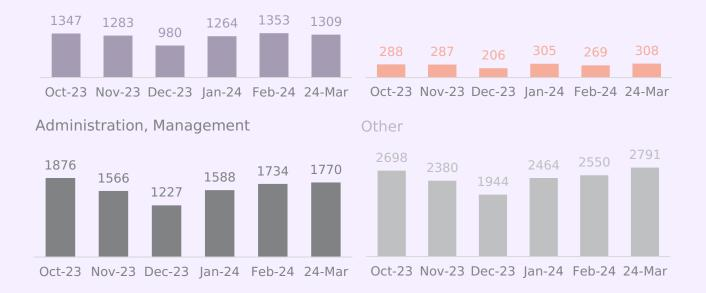
- From October 2023 to March 2024, a total of 9,761 vacancies were published in administration, management. From October 2023 to March 2024, the number of vacancies published in administration, management increased by 8.4% compared to the corresponding period of 2022-2023.
- From October 2023 to March 2024, a total of 7,536 vacancies were published in the field of finance, statistics. From October 2023 to March 2024, the number of vacan-

cies published in the field of finance, statistics increased by 6.9% compared to the corresponding period of 2022-2023.

From October 2023 to March 2024, a total of 10,408 vacancies were published in sales, procurement. From October 2023 to March 2024, the number of vacancies published in sales, procurement decreased by 2.3% compared to the corresponding period of 2022 -2023.

Graph 4: Number of Vacancies Published on jobs.ge by Categories





3

LABOR MARKET INDICATORS

	2021	2022	2023 Q1	2023 Q2	2023 Q3	2023 Q4
Number of people in the labor force (thousands)	1533.6	1551.6	1551.1	1594.3	1618.5	1621.3
Number of employed people (thousands)	1217.4	1283.7	1271.9	1327.4	1366.3	1372.7
Number of hired employed people (thousands)	829.4	870.9	863.5	916.7	943.2	958.4
Number of self- employed employed people (thousands)	387.1	412.1	407.7	410.2	422.8	413.8
Number of unemployed people (thousands)	316.2	267.9	279.2	266.9	252.2	248.6
Labor force participation rate (%)	50.9	51.9	52.0	53.2	53.6	54.3
Employment rate (%)	40.4	42.9	42.6	44.3	45.3	46.0
Unemployment rate (%)	20.6	17.3	18.0	16.7	15.6	15.3
Average nominal monthly salary (GEL)	1304.5	1543.0	1716.6	1804.5	1855.4	2044.5

Research Source: GeoStat

DISCLAIMER

The PUBLICATIONS presented on the website are prepared by PMC Research Center only for informational and/or marketing purposes. Nothing in the PUBLICATIONS constitute, or is meant to constitute, advice of any kind, and the reader is responsible for their interpretation of all content and acknowledges that any reliance thereupon shall be entirely at their risk. PMC Research Center cannot be held liable for any claims arising as a result of the reader's use of the materials.

The PUBLICATION is presented "as is" without any representations or warranties, expressed or implied.

Without prejudice to the general message of the first paragraph above, PMC Research Center does not guarantee that:

- the PUBLICATION will be constantly available; or
- the information contained in the PUBLICATION is complete, true, accurate, or non-misleading.

PMC Research Center reserves the right to modify the contents of PUBLICATIONS from time to time as it deems appropriate.

PMC Research Center absolves itself of any liability of violations of other parties' rights, or any damage incurred as a consequence of using and applying any of the contents of PMC Research Center's PUBLICATIONS. PMC Research Center will not be liable to the reader (whether under contract law, tort law, or otherwise) in relation to the contents of, use of, or other form of connection with, the PUBLICATION.

The reader accepts that, as a limited liability entity, PMC Research Center has an interest in limiting the personal liability of its officers and employees. The reader agrees that they will not bring any claim personally against PMC Research Center's officers or employees with respect to any losses suffered by the reader in connection with the PUBLICATION.

The reader agrees that the limitations of guarantees and liabilities set out in the PUBLICATION disclaimer protect PMC Research Center's researchers, officers, employees, agents, subsidiaries, successors, assignees, and sub-contractors as well as PMC Research Center itself.

If any provision of this disclaimer is, or is found to be, unenforceable under applicable law, that will not affect the enforceability of the other provisions of the PUBLICATION disclaimer.

Address: 61 Aghmashenebeli Avenue, 3rd

floor,

Tbilisi 0102, Georgia.

Tel: (+995 32) 2921171, 2921181

Email: research@pmcginternational.com

Website: pmcresearch.org

Giorgi Khishtovani

Research Director

g.khishtovani@pmcginternational.com

Nika Kapanadze

Researcher

n.kapanadze@pmcginternational.com

Gugula Tsukhishvili

Junior Researcher

g.tsukhishvili@pmcginternational.com

Mariam Jikia

Research Assistant

m.jikia@pmcginternational.com



Research