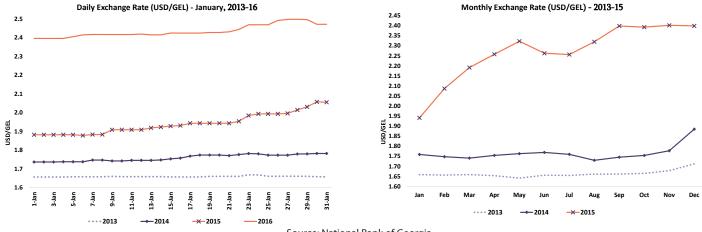


Issue #66 / 02.02.2016

On February 2, 2016, based on the official exchange rate, the value of 1 USD is 2.47 GEL.

During the January 2016, GEL depreciated towards USD by 0.08 point (3.1%) compared to previous month and by 0.5 point (25.5%) compared to January 2015.

This issue reviews the dynamics of the indicators, which maintain the inflow and outflow of the foreign currency in Georgia, such as: International Trade (Export and Import), Remittances, Visitors in Georgia, Foreign Direct Investments (FDI) and Public External Debt.

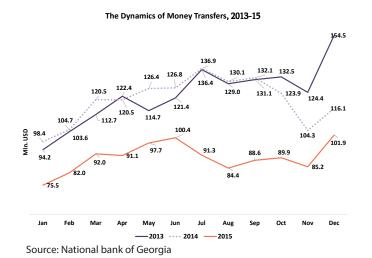


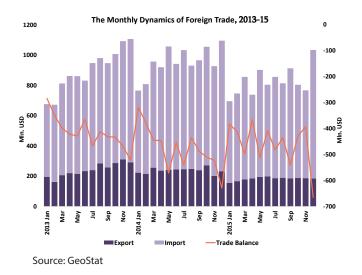


During the period of 2014-15, the devaluation of GEL exchange rate towards USD has increasing trend. On February 2, 2016, the value of 1 USD is 2.47 GEL. In January 2016, GEL exchange rate towards USD depreciated compared to previous month (3.1%) as well as compared to January 2014 (25.5%).

Based on the preliminary data, in 2015, compared to 2014, the volume of export declined by 23.0% (-657.0 mln USD) and the volume of import declined by -10.1% (-869.0 mln USD)*. This means that outflow of foreign currency declined more than inflow of foreign currency. Due to the fact, that the volume of import declined more compared to the decrease of volume of export, external trade balance improved by 211.9 mln USD.

This indicator includes medicines for hepatitis C, which was given as a present to the country, hence was not followed by the outflow of foreign currency. If we don't count corresponding value (447.0 mln. USD) in import, than in this period the volume of import is 1 316 mln. USD, which is lower (15.3%) than corresponding indicator in 2014. Hence, trade balance has improved by 659.0 mln. USD.





In 2015, the volume of remittances to Georgia is 1080.0 mln.USD, which is 25% lower compared to the corresponding indicator in 2014. Among them, 40.1% of remittances flowed from Russia, 10.9% - from Greece, 10.1% - from Italy, 9.3% - from USA, 6.4% - from Turkey and 23.2% from the other countries.

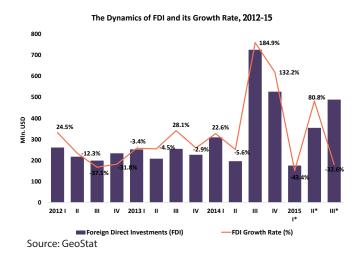
Money transfers declined mostly from Russia (-39.0%; -276.6 mln. USD), from Greece (-42.5%; -87.0 mln.USD), from Italy (-10.2%; -12.4 mln.USD) and from Ukraine (-32.3%; -10.0 mln.USD).

The remittances from Georgia to abroad is the source of foreign currency outflow. In 2015, the remittances from Georgia to abroad amounted 170.8 mln. USD, which is lower (4.1%) than the same indicator in 2014. Remittances increased to Russia (6.7%), Turkey (21.2%), Moldova (66.3%), Czech Republic (65.8%) and Kazakhstan (12.9%).

One of the important sources for foreign currency inflow to Georgia is number of foreign visitors (tourists). In 2015, 5 897 685 individuals visited to Georgia. This indicator exceeds the indicator of previous year by 6.9% (382 100 individuals).

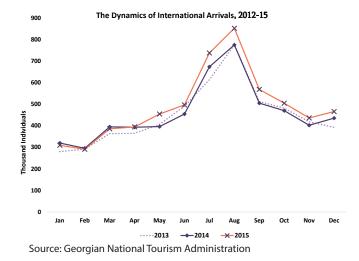
During the first three quarters of 2015*, the volume of service export is 2 406.9 mln. USD, which exceeds the corresponding indicator in 2014 by 3.4% (79.6 mln. USD).

* The indicator of all four quarters of 2015 will be published by the end of March

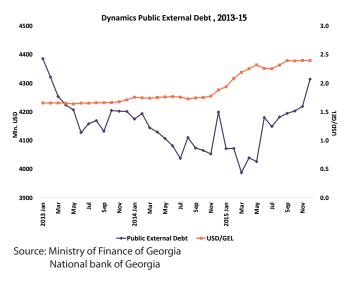


Additional source of foreign currency inflow in the country is Public External Debt, source of outflow is the debt service.

In December 2015, the total volume of Public External Debt is 4 314.9 mln.USD, among them 115.1 mln.USD is borrowed in 2015. In this period, the total volume of debt service and repayment is 245.4 mln.USD. Among them, the volume of debt service is 77.1 mln.USD and the volume of debt repayment – 168.3 mln.USD.



In the first three quarters of 2015, the volume of FDI declined by 17.3% compared to the corresponding period of 2014. During the first and third quarters of 2015, the indicator of FDI declined (-43.4%; -32.6%), while during the second quarter it showed significant growth (80.8%).



To sum up, the decline of foreign currency inflow was followed by the GEL exchange rate depreciation towards USD, which on its turn, with time lag, caused decrease of the volume of import and the lack of the foreign currency inflow is balancing by the decline of foreign currency outflow. As a result, further depreciation of the GEL exchange rate towards USD is not expected due to the past external shocks.

Basic Economic Indicators	2012	2013	I 2014	II 2014	III 2014	IV 2014	2014	I 2015	ll 2015	III 2015	IV 2015
Nominal GDP (mln USD)	15846.8	16139.9	3605.3*	4064.1*	4320.4*	4527.8*	16528.5*	3325.0*	3407.6*	3545.0*	
Per capita GDP (USD)	3523.4	3599.6	802.9*	905.0*	962.1*	1 008,3*	3680.8*	884.5*	913.4*	950.5*	
GDP real growth (%)	6.4%	3.3%	7.2%*	5.2%*	5.6%*	1.8%*	4.8%*	3.2%*	2.5%*	2.5%*	2.9%*
Consumer Price Index (annual average)	99.1	99.5					103.1				
Foreign Direct Investment (mln USD)	911.6	941.9	309.5	196.2	726.0	526.7	1 758.4	175.3*	354.7*	489.0*	
Unemployment Rate (%)	15%	14.6%					12.4%				
External Public Debt (mln USD)	4739	4202	4145	4082	4074	4200	4200	3989	4181	4195	4315
Poverty level (relative)	22.4%	21.4%					21.4%				
Source: National Statistics Office of Georgia National Bank of Georgia Ministry of Finance of Georgia	Forecasted*										